July 2023

Ocean Market Insights

Compass New Jersey Market Report

Table of Contents

JULY 2023

| SUBMARKET NAME | PAGE |
|----------------|------|
| | |
| В | 3 |
| М | 5 |

Compass New Jersey Monthly Market Insights

Bay Head

JULY 2023

UNDER CONTRACT

UNITS SOLD

Total

\$5.2M

\$2.9M

Properties

Average Price

Median Price

Total **Properties**

Average Price

Median Price

Jul 2022

Increase From

Increase From

Jul 2022

Jul 2022

0% Change From Increase From Jul 2022

Change From Jul 2022

Change From Jul 2022

Property Statistics

| | | Jul 2023 | Jul 2022 | % Change |
|----------------|--------------------|----------|-------------|----------|
| Overall | AVERAGE DOM | - | 0 | - |
| | % OF ASKING PRICE | - | 92% | |
| | AVERAGE SOLD PRICE | - | \$1,650,000 | - |
| | # OF CONTRACTS | 3 | 2 | 50.0% |
| | NEW LISTINGS | 0 | 2 | 0% |
| Houses | AVERAGE DOM | - | 0 | - |
| | % OF ASKING PRICE | - | 92% | |
| | AVERAGE SOLD PRICE | - | \$1,650,000 | - |
| | # OF CONTRACTS | 3 | 2 | 50% |
| | NEW LISTINGS | 0 | 2 | 0% |
| Condo/Co-op/TH | AVERAGE DOM | - | - | - |
| | % OF ASKING PRICE | - | - | |
| | AVERAGE SOLD PRICE | - | - | - |
| | # OF CONTRACTS | 0 | 0 | 0% |
| | NEW LISTINGS | 0 | 0 | 0% |
| | | | | |

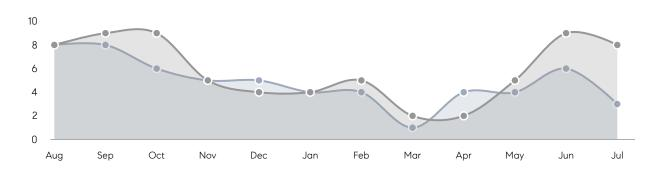
Compass New Jersey Market Report

Bay Head

JULY 2023

Monthly Inventory

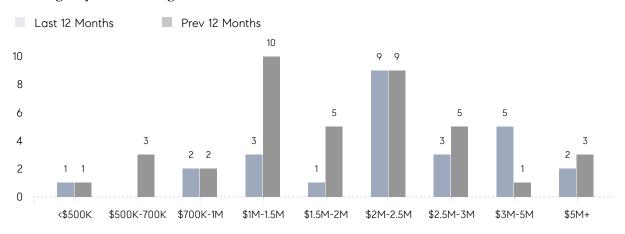




Contracts By Price Range



Listings By Price Range



Compass New Jersey Monthly Market Insights

Mantoloking

JULY 2023

UNDER CONTRACT

UNITS SOLD

Total

\$2.7M

\$2.7M

Properties

Price

Price

Total **Properties**

Average Price

Median Price

Jul 2022

Jul 2022

Jul 2022

0% Change From Jul 2022

Change From Jul 2022

Change From Jul 2022

Property Statistics

Decrease From Decrease From

| | | Jul 2023 | Jul 2022 | % Change |
|----------------|--------------------|----------|-------------|----------|
| Overall | AVERAGE DOM | - | 0 | - |
| | % OF ASKING PRICE | - | 92% | |
| | AVERAGE SOLD PRICE | - | \$7,500,000 | - |
| | # OF CONTRACTS | 2 | 3 | -33.3% |
| | NEW LISTINGS | 1 | 4 | -75% |
| Houses | AVERAGE DOM | - | 0 | - |
| | % OF ASKING PRICE | - | 92% | |
| | AVERAGE SOLD PRICE | - | \$7,500,000 | - |
| | # OF CONTRACTS | 2 | 3 | -33% |
| | NEW LISTINGS | 1 | 4 | -75% |
| Condo/Co-op/TH | AVERAGE DOM | - | - | - |
| | % OF ASKING PRICE | - | - | |
| | AVERAGE SOLD PRICE | - | - | - |
| | # OF CONTRACTS | 0 | 0 | 0% |
| | NEW LISTINGS | 0 | 0 | 0% |
| | | | | |

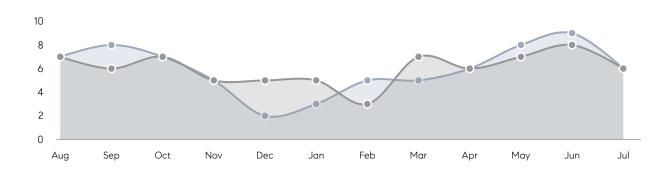
Compass New Jersey Market Report

Mantoloking

JULY 2023

Monthly Inventory

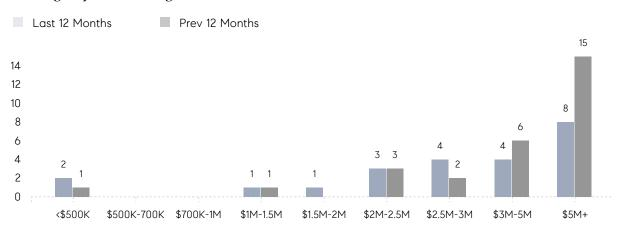




Contracts By Price Range



Listings By Price Range



COMPASS



Compass makes no representations or warranties, express or implied, with respect to future market conditions or prices of residential product at the time the subject property or any competitive property is complete and ready for occupancy or with respect to any report, study, finding, recommendation or other information provided by Compass herein. Moreover, no warranty, express or implied, is made or should be assumed regarding the accuracy, adequacy, completeness, legality, reliability, merchantability or fitness for a particular purpose of any information, in part or whole, contained herein. All material is presented with the understanding that Compass shall not be deemed to provide legal, accounting or other professional services. This is not intended to solicit the purchase or sale of any property. Any and all such warranties are hereby expressly disclaimed. Equal Housing Opportunity.

© Compass. All Rights Reserved. This information may not be copied, used or distributed without Compass' consent.

Bay Head

JULY 2023

Average

Sales Price

0%

Change In Sales From Jul 2022

Median Sales Price 50%

Increase In Contracts From Jul 2022

_

Average %
Of Asking Price

_

Change In Days On Market From Jul 2022 COMPASS

Sources: Garden State MLS, Hudson MLS, NJ MLS

Mantoloking

JULY 2023

Average Change In Sales Sales Price From Jul 2022

-33%

Decrease In Contracts Median Sales Price From Jul 2022

Average % Change In Days On Market Of Asking Price From Jul 2022

COMPASS Sources: Garden State MLS, Hudson MLS, NJ MLS